Instructions

You will need a craft knife or other sharp knife, a pair of scissors, some glue and a glue spreader.

The best type of glue to use is white school glue (PVA.)

Print out the parts sheets onto thin cardboard. Photocopier card is ideal. Notice that the parts pages are marked front and back. Print out a front page, flip it over, then print the back onto the same sheet. Leave the ink to dry completely before continuing.

Before cutting anything out, score along all the dotted lines and cut out any holes with a craft knife. Both these jobs are easier to do on full sheets of card.

Dashed lines are hill folds, dotted lines are valley folds. Cut along the solid lines. Grey areas show where to glue.



You'll need a coin about this size.



Dashed lines are hill folds



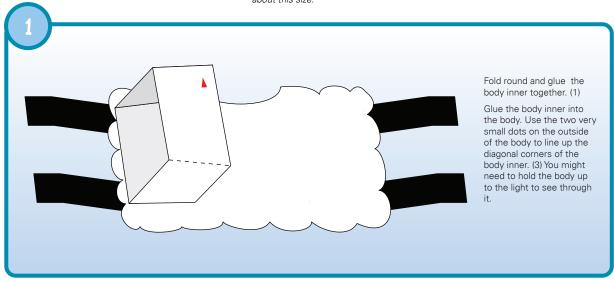
Black lines show where to cut.

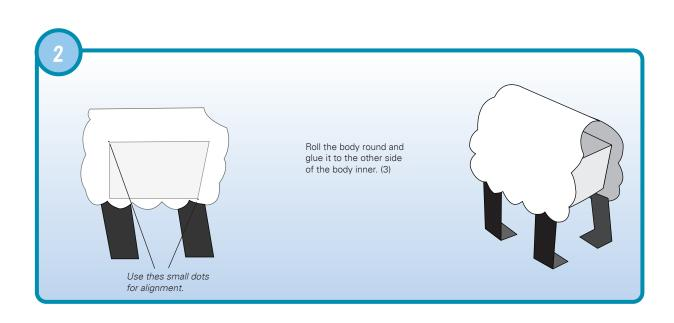


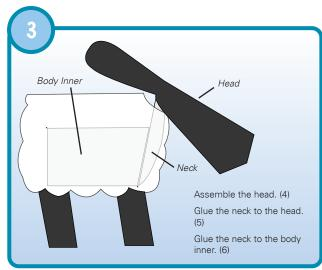
Dotted lines are valley folds

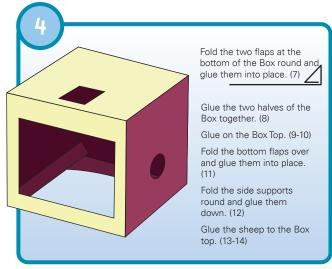


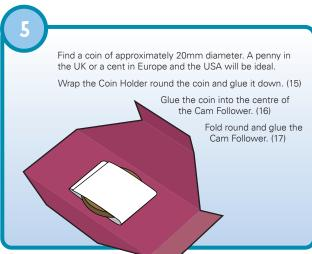
Shaded areas show where to glue.

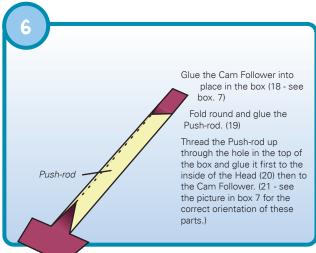


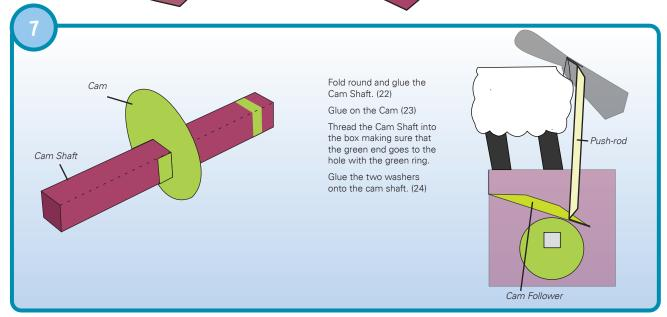


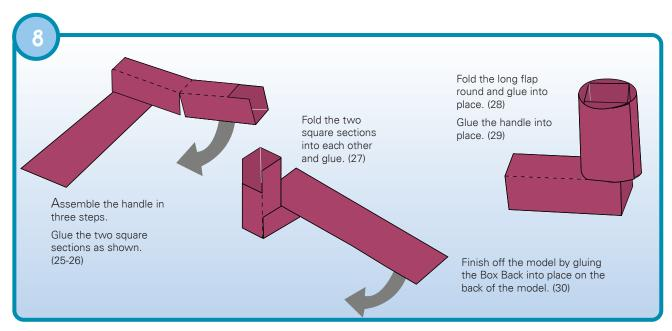












Not one to stand out of the crowd, our woolly friend agrees with everything you say...
"Is this a good colour scheme?" "Yes!"

"Would you like to go for a walk?" "Yes!"

"Are you having a good time?" "Yes!"

"Does my bum look big in this?" ...probably best not to ask.

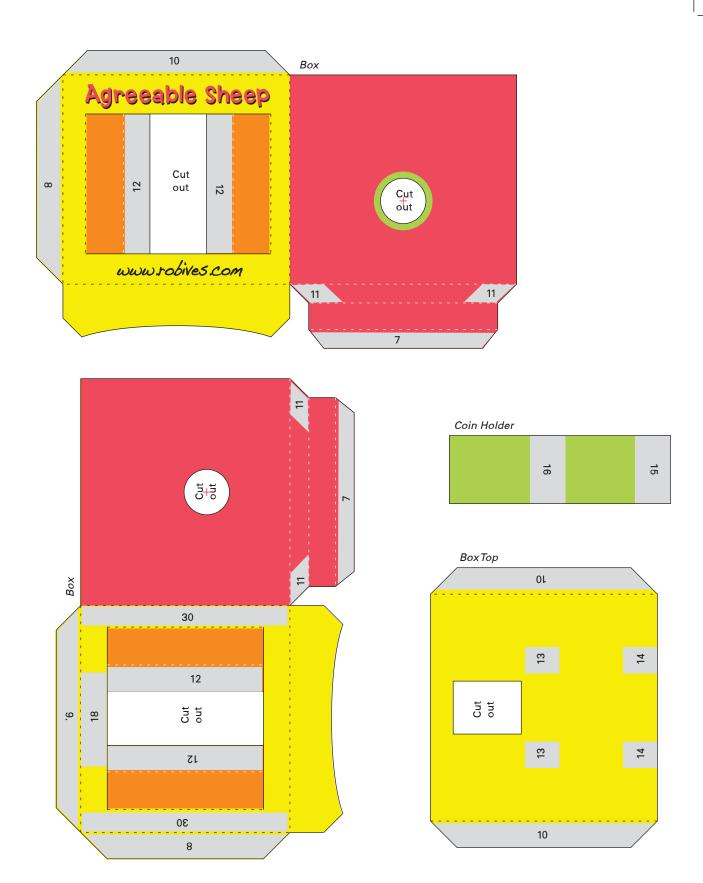
With this agreeable model you need never get a second opinion again.


Baa baa baa!

O Rob Ives / Flying Pig 2007 Flying Pig Broughton Moor Maryport Cumbria CA15 7RU UK t. 01900 814333

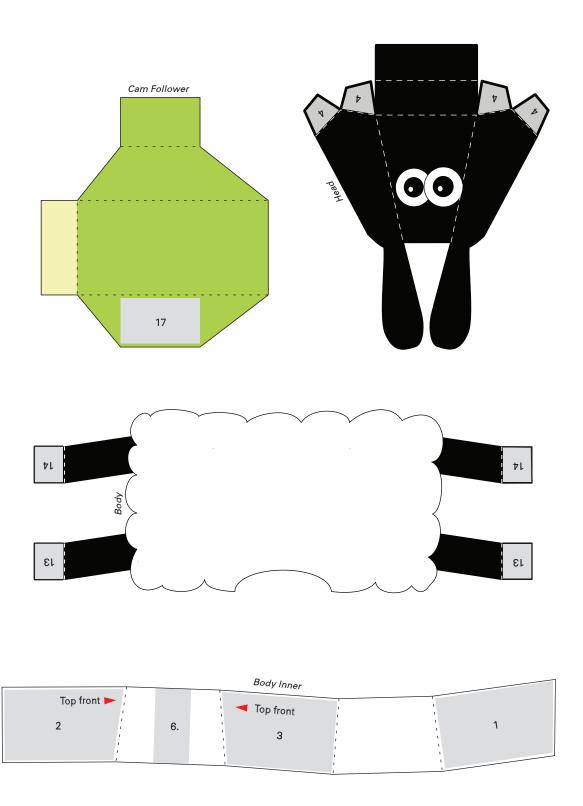
f. 01900 557313 www.flying-pig.co.uk

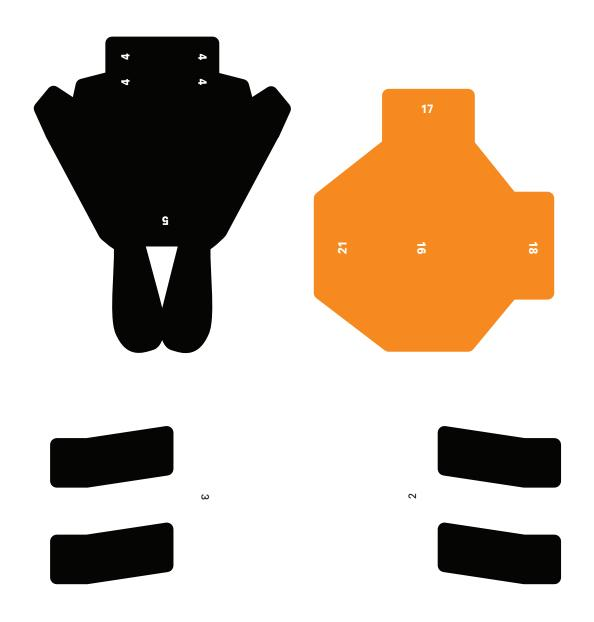




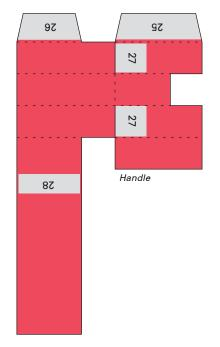


Agreeable Sheep : Parts 1 Back

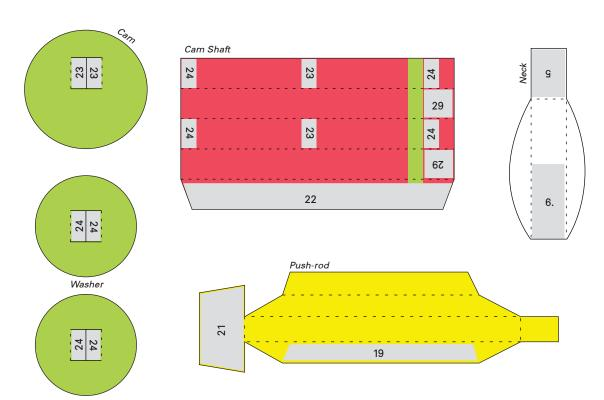




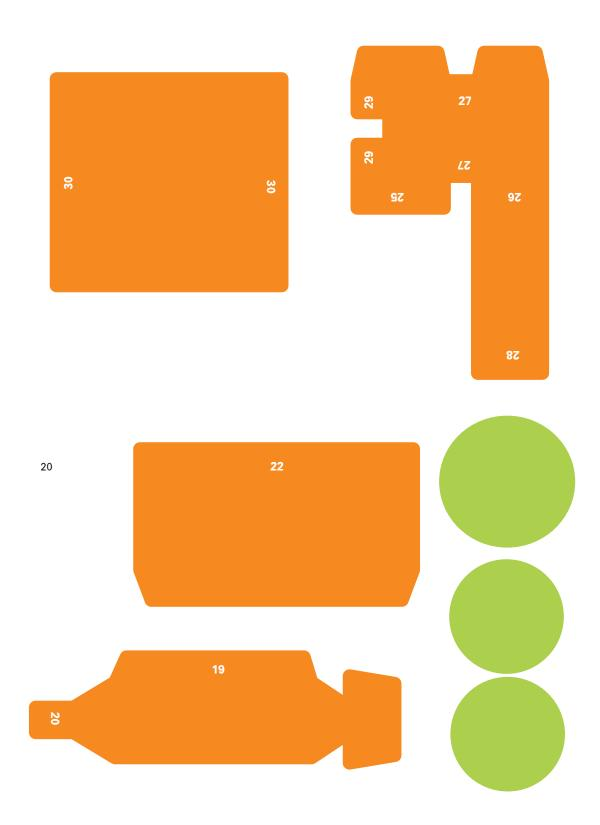
1



Not one to stand out of the crowd, our woolly friend agrees with everything you say...
"Is this a good colour scheme?" "Yes!"
"Would you like to go for a walk?" "Yes!"
"Are you having a good time?" "Yes!"
"Does my bum look big in this?" ...probably best not to ask.
With this agreeable model you need never get a second opinion again.
Baa baa baa!



Box Back



Agreeable Sheep : Parts 3 Back